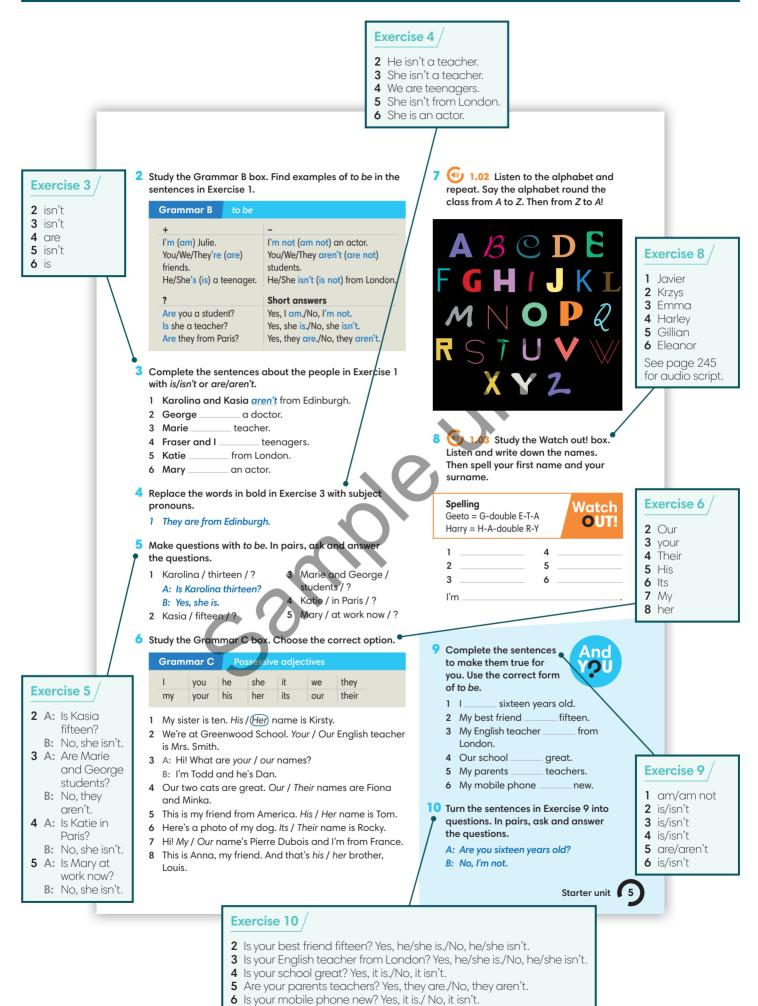
0.1 l'm ...

Extra activity



Further practice

16

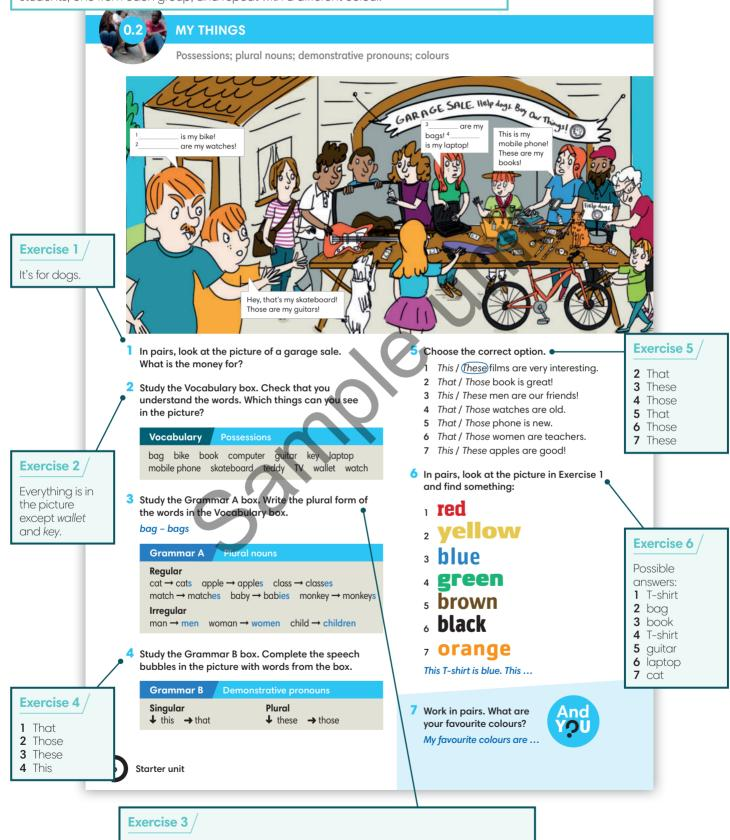


0.2 My things

Extra activity

After Exercise 6, divide the class into two groups. Choose one student from each group and ask them to stand in the middle of the classroom. Teach the meaning of the word *touch*. Tell the two students to touch something (for example) red. The first student to find and touch something red wins a point for their team. Choose two different students, one from each group, and repeat with a different colour. **Further practice**

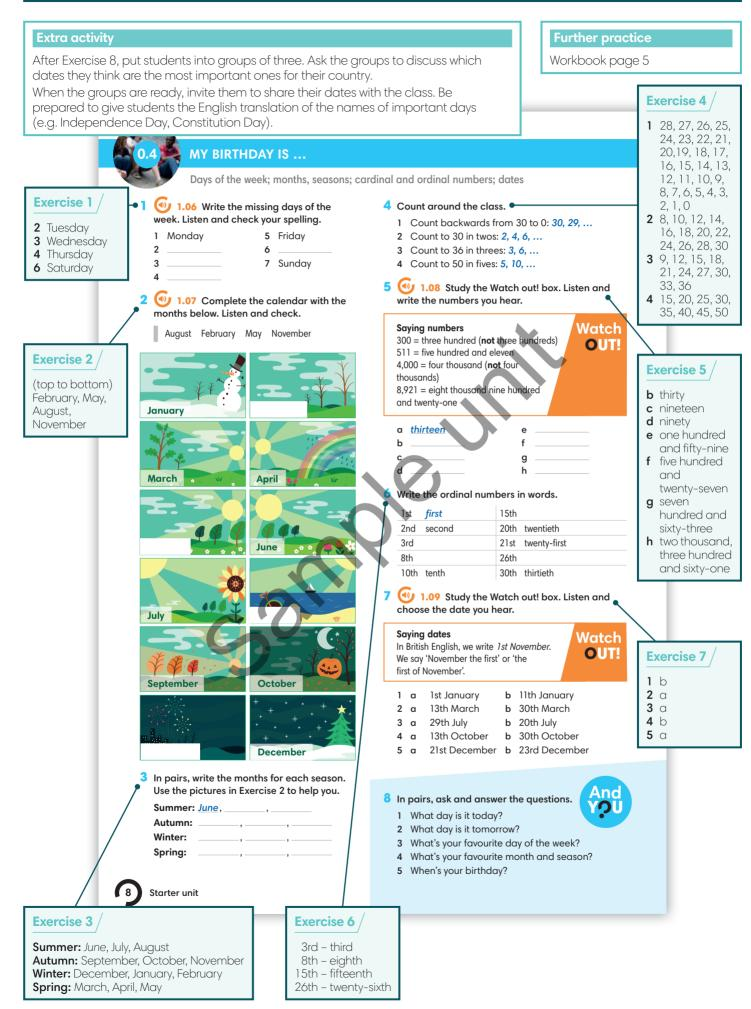
Workbook page 3



bike – bikes, book – books, computer – computers, guitar – guitars, key – keys, laptop – laptops, mobile phone – mobile phones, skateboard – skateboards, teddy – teddies, TV – TVs, wallet – wallets, watch – watches

Further practice Workbook page 4 **Exercise 1** Exercise 1 1 Talk 1 E **2** B 2 Write 3 Watch IN MY CLASS **3** F **4** A 5 D Imperatives; classroom language; object pronouns 6 C 3 🐠 1.04 Match verbs 1-6 with pictures A-F. Listen and • Complete the classroom rules for See page 245 an English class with the verbs follow the instructions. for audio script. below. ask/answer 1 4 🗌 repeat stand (up) 5 sit (down) 6 turn to page 93 talk watch write 2 3 open/close your book С Thirty Our rules • 1 <u>in English - don't</u> Thirt talk in your language! in your exercise book Don't write in your coursebook! D E • Learn English at home too. Read websites in English. 3_ YouTube videos in English **Exercise 4** 1.05 Match questions 1-4 with answers a-d. Listen • and check. 1 b 1 What's the English word for 'katastrofa'? **2** d 2 Excuse me, which page are we on? **3** C What's the spelling of exercise? **4** a What's the homework? Δ Exercise 5 on page 4. Catastrophe. E-X-E-R-C-I-S-E. d Page 9. **Exercise 5** Study the Grammar B box. Complete the sentences with object pronouns. 2 me Grammar B **3** us 4 him T you he she it we they **5** it me your him her it us them 6 you 7 them 1 Magda's a nice girl. Talk to <u>her</u>. 2 Excuse _____, is this your pen? Study the Grammar A box. In pairs, 2 3 Mum and I are here now. Please phone find examples of imperatives in 4 Wow! Listen to _____! He's fantastic! Exercise 1. 5 Don't look at your phone! Put ____ _____ in your bag. Grammar A 6 Thanks for your help. This present is for _ 7 Look at ______ - they're great! Watch this film! Write the words in your books. 6 Ask your teacher two questions from Don't eat in class! Exercise 4. Don't talk! What is the English word for 'chico'? Starter unit 7

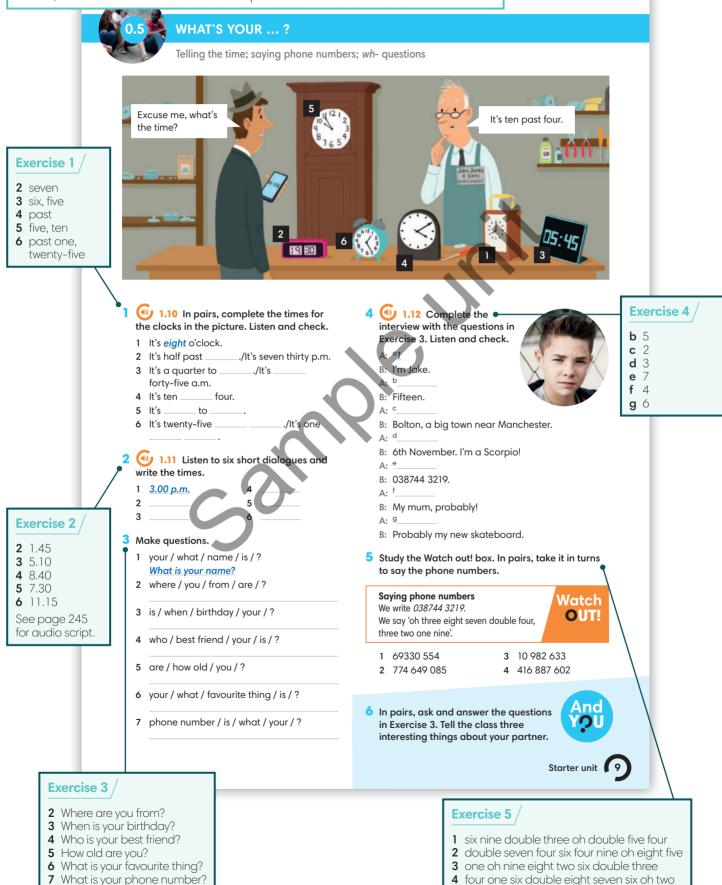
0.4 My birthday is ...



0.5 What's your ...?

Extra activity

Put students into pairs. One student should ask the questions from Exercise 3. The other student should answer the questions truthfully about themselves, without looking at their Students' Book. When all the questions have been asked and answered, tell them to swap roles. When both partners have had a turn to ask and answer, invite students to ask and answer questions in front of the class.



21 🕨